

# USER MANUAL – EN IN 27465 Infrared LED panel inSPORTline Klostar



# **CONTENTS**

SAFETY INSTRUCTIONS	3
PRODUCT DESCRIPTION	3
SPECIFICATIONS	4
PACKAGE CONTENTS	4
CLEANING AND MAINTENANCE	4
USE	5
HANGING SYSTEM	6
ENVIRONMENT PROTECTION	7
TERMS AND CONDITIONS OF WARRANTY, WARRANTY CLAIMS	7

SevenSport s.r.o. reserves the right to make any changes and improvements to its product without prior notice. Visit our website www.insportline.eu where you will find the latest version of the manual.

## SAFETY INSTRUCTIONS


- Read the manual carefully before first use and assembly and keep it for future reference.
- The device is not a toy, do not leave children and pets near the device unattended.
- Do not look directly at the lights.
- The device must be mounted correctly, if you are not sure about the mounting, contact a specialist.
- The product is not suitable for: pregnant women, people suffering from epilepsy, allergies to light and heat, people suffering from sensitive skin, dermatological diseases, people with injuries or scars, etc.
- Do not immerse in water.
- Do not use for a long periods time.
- Do not modify or repair the device.
- Frequency of use: initially 1-2 min per area, over 2-3 weeks up to 10 min per area.
- Standard use can be 10 minutes per session at 15 to 40 cm from the device. The maximum time of use can be 15-20 min for problem areas. We recommend keeping 6-hour intervals between sessions and using the device 2-3 times a day.

**WARNING**: The device is not a substitute for medical or therapeutic care.

**WARNING**: Wear eye protection. Never look directly into LEDs. NIR (Near Infrared Light) is not visible to the naked eye.

#### PRODUCT DESCRIPTION

\*The description image is only illustrative; the models differ in size and number of LED lights.

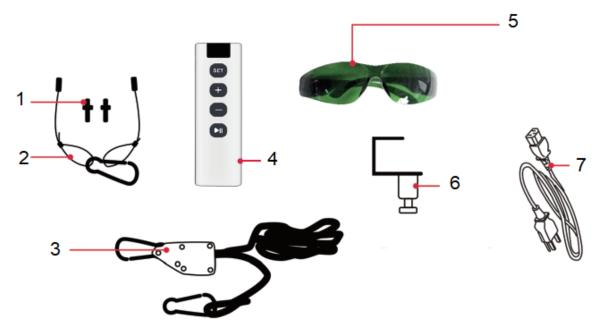


16	iels differ in size and number of ELD lights.			
	1. LED display			
	2. Near infrared light			
	3. Red light			
	4. LED lights			
	5. Control panel			
	6. Anti-slip feet			

# **SPECIFICATIONS**

Dimensions	99*20.82*6.35 cm	
Number of LEDs	240 pcs, 5W	
Radiation angle	30°	
Input voltage	10-240V 50/60 Hz	
	> 219 mw/cm², on the surface of the lights	
Irradiation	> 160 mw/cm², 15.24 cm from the surface of the lights	
Wavelength	630 nm, 660 nm, 810 nm, 830 nm, 850 nm	
Mass	7.2 kg	
Certification	CE, FDA, ROHS	

# **PACKAGE CONTENTS**



Hanging bolts	2. Cables	3. Hanging pulley
4. Remote control	5. Safety glasses	6. Door hook
7. Power cord		

# **CLEANING AND MAINTENANCE**

- Before any handling, cleaning and maintenance, make sure that the device is switched off and disconnected from the electricity supply.
- The device must not be hanged during cleaning, remove it from the hanging system.
- Wipe the body of the device (except lamps) with a soft damp cloth and then dry immediately.
- Do not use sprays or other cleaning agents. Do not use alcohol- or benzene-based cleaning agents.
- Prevent water or moisture from entering the vents or lights.

# **USE**



- 1. Display: display the interface (time, mode, brightness, pulsation)
- 2. Set: setting time, wavelength, brightness and pulsation
- 3, 4. + and buttons:

time setting from 1 to 30 min, change after 1 min, original time value: 10 min

brightness adjustment: 1% to 100% mode setting: red only, NIR only, mixed flicker settings: from 1 to 10 000 Hz, none

5. Start: after setting the mode, press the button to start the program

# Red light, wavelengths 630 nm and 660 nm

- Promotes healthier skin.
- · Stimulates blood circulation.
- It stimulates the production of collagen and elastin.

# NIR, wavelengths 810 nm, 830, nm, 850 nm

- It helps against inflammation.
- Relieves muscle and joint pain.
- It helps the regeneration of tissues, joints and organs.

#### Combination of red and NIR light, wavelengths 630 nm, 660 nm, 810 nm, 830 nm, 850 nm

• It combines the benefits of both types.

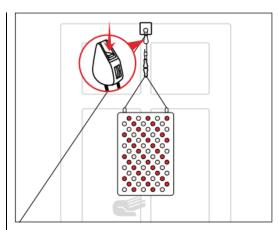
Note: The range of the controller is 15 meters in ideal conditions. The controller must be at a sufficient distance during use.



# **HANGING SYSTEM**

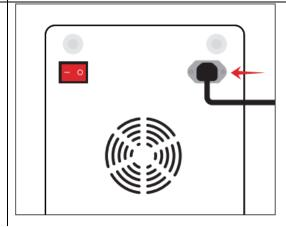
Place the panel on a flat and clean surface. Protect the lights from scratches. Screw the cables onto the screws. Attach the bracket to any standard door. Attach the panel to the door using carabiners and a pulley. Use the cable to set the desired height. During any movement, it is necessary that the panel is secured.

Use the buckle on the top of the holder to secure the cable. During any movement, it is necessary that the panel is secured.



Plug the power cord into the device and then into the electrical outlet.

Turn the power switch to the on position.



# **ENVIRONMENT PROTECTION**

After the product lifespan expired or if the possible repairing is uneconomic, dispose it according to the local laws and environmentally friendly in the nearest scrapyard.

By proper disposal you will protect the environment and natural sources. Moreover, you can help protect human health. If you are not sure in correct disposing, ask local authorities to avoid law violation or sanctions.

Don't put the batteries among house waste but hand them in to the recycling place.

# TERMS AND CONDITIONS OF WARRANTY, WARRANTY CLAIMS

#### **General Conditions of Warranty and Definition of Terms**

All Warranty Conditions stated here under determine Warranty Coverage and Warranty Claim Procedure. Conditions of Warranty and Warranty Claims are governed by Act No. 89/2012 Coll. Civil Code, and Act No. 634/1992 Coll., Consumer Protection, as amended, also in cases that are not specified by these Warranty rules.

The seller is SEVEN SPORT s.r.o. with its registered office in Strakonická street 1151/2c, Prague 150 00, Company Registration Number: 26847264, registered in the Trade Register at Regional Court in Prague, Section C, Insert No. 116888.

According to valid legal regulations it depends whether the Buyer is the End Customer or not.

"The Buyer who is the End Customer" or simply the "End Customer" is the legal entity that does not conclude and execute the Contract in order to run or promote his own trade or business activities.

"The Buyer who is not the End Customer" is a Businessman that buys Goods or uses services for the purpose of using the Goods or services for his own business activities. The Buyer conforms to the General Purchase Agreement and business conditions.

These Conditions of Warranty and Warranty Claims are an integral part of every Purchase Agreement made between the Seller and the Buyer. All Warranty Conditions are valid and binding, unless otherwise specified in the Purchase Agreement, in the Amendment to this Contract or in another written agreement.

#### **Warranty Conditions**

#### Warranty Period

The Seller provides the Buyer a 24 months Warranty for Goods Quality, unless otherwise specified in the Certificate of Warranty, Invoice, Bill of Delivery or other documents related to the Goods. The legal warranty period provided to the Consumer is not affected.

By the Warranty for Goods Quality, the Seller guarantees that the delivered Goods shall be, for a certain period of time, suitable for regular or contracted use, and that the Goods shall maintain its regular or contracted features.

#### **Batteries**

6-month battery warranty – we guarantee that battery's nominal capacity does not fall below 70% of its total capacity within 6 months of the product's sale.

#### The Warranty does not cover defects resulting from (if applicable):

- User's fault, i.e. product damage caused by unqualified repair work, improper assembly, insufficient insertion of seat post into frame, insufficient tightening of pedals and cranks
- Improper maintenance
- Mechanical damages
- Regular use (e.g. wearing out of rubber and plastic parts, moving mechanisms, joints, wear of brake pads/blocks, chain, tires, cassette/multi wheel etc.)
- Unavoidable event, natural disaster
- Adjustments made by unqualified person
- Improper maintenance, improper placement, damages caused by low or high temperature, water, inappropriate pressure, shocks, intentional changes in design or construction etc.

#### **Warranty Claim Procedure**

The Buyer is obliged to check the Goods delivered by the Seller immediately after taking the responsibility for the Goods and its damages, i.e. immediately after its delivery. The Buyer must check the Goods so that he discovers all the defects that can be discovered by such check.

When making a Warranty Claim the Buyer is obliged, on request of the Seller, to prove the purchase and validity of the claim by the Invoice or Bill of Delivery that includes the product's serial number, or eventually by the documents without the serial number. If the Buyer does not prove the validity of the Warranty Claim by these documents, the Seller has the right to reject the Warranty Claim.

If the Buyer gives notice of a defect that is not covered by the Warranty (e.g. in the case that the Warranty Conditions were not fulfilled or in the case of reporting the defect by mistake etc.), the Seller is eligible to require a compensation for all the costs arising from the repair. The cost shall be calculated according to the valid price list of services and transport costs.

If the Seller finds out (by testing) that the product is not damaged, the Warranty Claim is not accepted. The Seller reserves the right to claim a compensation for costs arising from the false Warranty Claim.

In case the Buyer makes a claim about the Goods that is legally covered by the Warranty provided by the Seller, the Seller shall fix the reported defects by means of repair or by the exchange of the damaged part or product for a new one. Based on the agreement of the Buyer, the Seller has the right to exchange the defected Goods for a fully compatible Goods of the same or better technical characteristics. The Seller is entitled to choose the form of the Warranty Claim Procedures described in this paragraph.

The Seller shall settle the Warranty Claim within 30 days after the delivery of the defective Goods, unless a longer period has been agreed upon. The day when the repaired or exchanged Goods is handed over to the Buyer is considered to be the day of the Warranty Claim settlement. When the

Seller is not able to settle the Warranty Claim within the agreed period due to the specific nature of the Goods defect, he and the Buyer shall make an agreement about an alternative solution. In case such agreement is not made, the Seller is obliged to provide the Buyer with a financial compensation in the form of a refund.

#### CZ SEVEN SPORT s.r.o.

Registered Office: Strakonická 1151/2c, Praha 5, 150 00, ČR Headquaters: Dělnická 957, Vítkov, 749 01
Warranty & Service: Čermenská 486, Vítkov 749 01

CRN: 26847264 VAT ID: CZ26847264

Phone: +420 556 300 970
E-mail: eshop@insportline.cz
reklamace@insportline.cz

reklamace@insportline.cz servis@insportline.cz

Web: www.inSPORTline.cz

# SK inSPORTline s.r.o.

Headquaters, warranty & service center: Električná 6471,

Trenčín 911 01, SK

CRN: 36311723 VAT ID: SK2020177082

Phone: +421(0)326 526 701 E-mail: objednavky@insportline.sk

reklamacie@insportline.sk servis@insportline.sk

Web: www.inSPORTline.sk

#### **About shipping**

